



KPSI 501

- SDI-12 Submersible Level Transducer
- ±0.01 ft. H₂O, reading <= 10ft (3m) H₂O
- $\pm 0.10\%$ reading, reading > 10ft (3m) H₂O
- Accuracy for 0-15 psi and 0-22 psi ranges meets USGS OSW requirements
- Optional Lifetime Lightning Protection
- Two Year Warranty

The KPSI 501 submersible hydrostatic level transducer represents the leading edge of level sensing technology available today. Designed and tuned to meet stringent USGS OSW specifications of ± 0.01 Ft. H_2O often required by governmental regulatory agencies and research institutions. The KPSI 501 incorporates a highly stable media-isolated sensor, and features SDI-12 and RS-485 serial-digital interface standards. SDI-12 is a commonly used standard for interfacing data recorders with microprocessor-based sensors, in the environmental monitoring field. The KPSI 501 is an excellent solution for applications that require minimal current drain. It will accommodate cable lengths between sensors and recorder up to 1000 feet.

Features

- Custom Polyurethane or ETFE Cable Lengths
- Welded 316SS or Titanium
- Custom Level Ranges up to 50 ft. (15m) H₂O
- Shipped with Long-Life Vent Filter
- Removable Cable Options including PVC jacketed steel armored cable

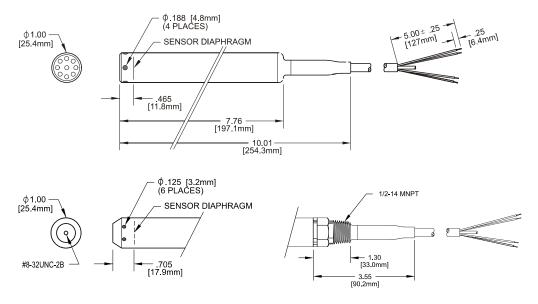
Applications

- Groundwater Monitoring
- Down Hole
- Surface Water Monitoring
- Tailrace and Forebay Monitoring
- Oceanographic Research

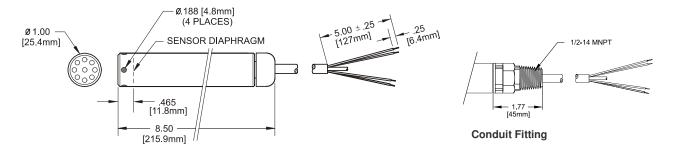
Specifications

PARAMETER		COMMENT			
LEVEL RANGES					
Full Scale Level Ranges (intermediate level ranges are available)	10 thru 50 ft. (3 thru 15 m) H ₂ 0	Vented Gage Reference			
Proof Pressure	1.5 x FS				
Burst Pressure	2.0 x FS				
STATIC PERFORMANCE (Combin	ed Errors Due to Nonlinearity, Hysteresis, Non-repeatabili	ity, and Thermal Effects over the Compensated Temperature Range)			
Level	±0.01 ft. H ₂ O ±0.10% reading	For reading <= 10 ft. (3m) H ₂ O For reading > 10 ft. (3m) H ₂ O			
Temperature	±0.5ºC				
Excitation	±0.5 VDC	8 to 28 volts			
Resolution	±0.0001% FS				
MEASUREMENT RESOLUTION					
Level	±0.0001% FS				
Temperature	±0.001ºC				
Excitation	±0.1 VDC				
ENVIRONMENTAL					
Wetted Materials	316 SS or Titanium; POM; FKM Polyurethane or ETFE				
Compensated Temp Range	0 to 50°C				
Operating Temp Range	-20 to 60 °C	When attached to polyurethane cable			
Protection Rating	IP 68, NEMA 6P				
ELECTRICAL					
Excitation	6-28V – VDC output				
Input Current	8 mA max 1.0 mA	Average current during data acquisition Quiescent			
Interface	SDI-12, version 1.3, RS-485	SDI-12 protocol			
CERTIFICATIONS					
	CE compliant	EN 61326-1:2001 and 61326-2-3:2006			
PHYSICAL					
Approximate Weight	0.75 lbs. (340 g) transducer 0.05 lbs./ft. (79 g/m) cable				
Cable Jacket Material	Polyurethane ETFE Armored Polyurethane (optional 859 accessory)	PVC Jacketed steel armored polyurethane			
Cable Pull Strength	200 lbs. (90 kg)	Polyurethane			
Cable Number of Conductors	4				
Cable Conductor Size	22 AWG				
Cable Seal	Molded Polyurethane FKM Gland	For polyurethane cable For ETFE cable			
LIGHTNING PROTECTION (power	r supply needs to be limited to 150mA to avoid lock u	p of the gas tube after a suppression event)			
Life Expectancy	>1,000 Operations				
Peak Clamping Voltage	36 Volts				
Response Time	<10 nsecs				
Shunts	20,000 Amperes				

Dimensions



Molded Cable Seal Configuration for Polyurethane Cable



MODEL REMOVARIE CARLE

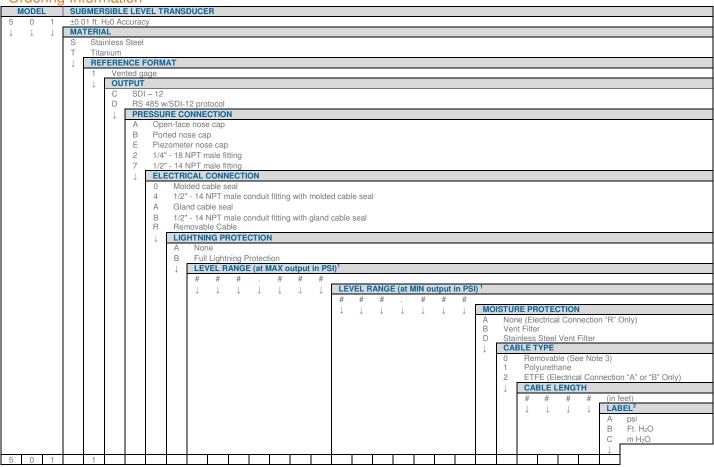
Gland Cable Seal Configuration for ETFE Cable

Electrical Termination and Removable Cable Options

EL	ECTRICAL TI	ERMINATION			
22AWG COND	22AWG CONDUCTORS IN A SHIELDED CABLE WITH VENT TUBE				
	RED	+ SUPPLY			
SDI-12	BLACK	- SUPPLY			
	WHITE	SIGNAL			
	RED	+ SUPPLY			
RS-485	BLACK	- SUPPLY			
NS-465	WHITE	RS485-A			
	GREEN	RS485-B			
ALL	DRAIN WIRE	SHIELD			

	MODI	EL	REMOVABLE CABLE								
8	5	9									
\downarrow	\downarrow	\downarrow	MA [*]	MATERIAL							
			S	Stainless Steel							
			Т	Titanium							
				OUTPUT							
				С	SDI-12						
				D	RS 485 w/SDI-12 protocol						
				\downarrow	ELECTRICAL CONNECTION						
					0 Molded cable seal						
					A Gland cable seal						
					CABLE TYPE						
						1 Polyurethane					
						2 ETFE (Connection A Only)					
						4 Armored (Connection O Only; 200 Feet Max)					
						CABLE LENGTH					
							#	#	#	(in feet)	
8	5	9									

Ordering Information



Notes:
1 The part number requires two level range limits, corresponding to the maximum and minimum analog outputs of the transducer, to be specified in **pounds per square inch** (**psi**) to three decimal places. The lower level range is typically 000.000 unless otherwise required. For reverse output requirements, enter the lower level range for the maximum output. Use the following conversion factors: Ft. H₂O / 2.3073 = **psi** / m H₂O / 0.703265 = **psi**Examples: 10 ft. H₂O / 2.3073 = 4.334 psi (Enter 004.334 in the part number), 10 m H₂O / 0.703265 = 14.219 psi (Enter 014.219 in the part number)

For sealed gage reference add local atmosphere when converting to psi. Contact PSI for assistance.

Example:10 ft. H₂O / 2.3073 + 14.7 = 19.034 psi (Enter 019.034 in the part number)

- 2 Units of measure on standard MEAS label. Contact Measurement Specialties if private labeling is required.
- 3 Armored Cable must utilize Electrical Connection R only.
 Armored cable must be ordered as separate 859 Removable Cable Assembly Part Number (see guide on page 3).

NORTH AMERICA

Measurement Specialties, Inc., a TE Connectivity company 1000 Lucas Way Hampton, VA 23666 Tel: 1-757-766-1500 Fax: 1-757-766-4297 Toll Free: 1-800-745-8008 Email: WL.Sales@te.com

EUROPE

Measurement Specialties (Europe), Ltd., a TE Connectivity company 26 Rue des Dames 78340 Les Clayes-sous-Bois, France Tel: +33 (0) 130 79 33 00 Fax: +33 (0) 134 81 03 59 Email: customercare.lcsb@te.com

ASIA

Measurement Specialties (China), Ltd., a TE Connectivity company No. 26 Langshan Road Shenzhen High-Tech Park (North) Nanshan District, Shenzhen 518057 China Tel: +86 755 3330 5088 Fax: +86 755 3330 5099

Email: customercare.shzn@te.com

te.com/sensorsolutions

Measurement Specialties Inc., a TE Connectivity company.

Measurement Specialties (MEAS), American Sensor Technologies (AST), TE Connectivity, TE Connectivity (logo) and EVERY CONNECTION COUNTS are trademarks. All other logos, products and/or company names referred to herein might be trademarks of their respective owners.

The information given herein, including drawings, illustrations and schematics which are intended for illustration purposes only, is believed to be reliable. However, TE Connectivity makes no warranties as to its accuracy or completeness and disclaims any liability in connection with its use. TE Connectivity's obligations shall only be as set forth in TE Connectivity's Standard Terms and Conditions of Sale for this product and in no case will TE Connectivity be liable for any incidental, indirect or consequential damages arising out of the sale, resale, use or misuse of the product. Users of TE Connectivity products should make their own evaluation to determine the suitability of each such product for the specific application.

© 2016 TE Connectivity Ltd. family of companies All Rights Reserved.

