











# **MEAS LTB LEVEL TRANSDUCERS**

- Submersible Level Transducer
- Municipal and Industrial Applications
- Wide Mouth Non-fouling Protective Cage
- 2.75" PTFE Flexible Diaphragm

The LTB Level Transducer is a submersible hydrostatic level transducer specifically designed to meet the rigorous environments encountered in wastewater and liquid level measurements and control.

## **Applications**

- Lift Station Monitoring
- Pump Control
- Slurry Tank Liquid Level
- Wastewater
- Lightning Protection

#### **Features**

#### Standard

- 0.25% FSO Accuracy
- Welded 316 Stainless Steel Body Enclosure
- One Year Warranty
- Pre-calibrated Pressure Ranges

## Optional

- Two Year Warranty
- Custom Pressure Ranges
- Intrinsically Safe
- Lightning Protection

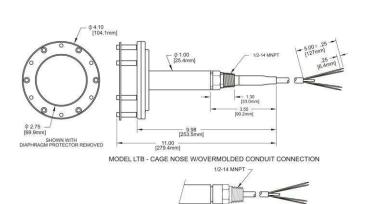
## **Specifications**

STATIC PERFORMANCE		
Static Accuracy (combined effects of non-linearity, hysteresis and repeatability, best fit straight line method)	±0.25% FSO	BFSL method
Resolution	+0.0001% FS	
ENVIRONMENTAL	+0.00017813	
Wetted Materials	316 SS; PTFE; FKM;	
O-man and the different Deman	Polyurethane or ETFE	
Compensated Temp Range Thermal Error	0 to 50°C	
maximum allowable deviation from the Best Fit Straight Line due to a change in temperature)	±0.10% FSO/ºC	Worst case for level ranges <23' (7m) $H_2O$ Prorated for level ranges <= 23' (7m) $H_2O$
Operating Temp Range	-20 to 60 <sup>o</sup> C	When attached to polyurethane cable
Protection Rating	IP 68, NEMA 6P	
ELECTRICAL		
Excitation	9-28V – VDC output	0-5V, 0-2.5V, 0-4V
	9-28V – mA output	4-20
	15-28V – VDC output	0-10V
	10-28V – VDC output	1.5-7.5V
Input Current	20 mA max	For mA output
·	3.5 mA max	For VDC output
Output	4-20mA, 0-5 VDC, 0-2.5VDC,	For ranges < 5 ft (1.5m) H <sub>2</sub> O,
	0-4VDC, 0-10VDC, 1.5-7.5VDC	only 4-20mA output is available
Zero Offset	±0.25 mA for mA output	
	< 0.25 VDC for VDC output	
Output Impedance	See loop diagram for mA output 20 ohm for VDC output	
Insulation Resistance	100 mega ohm at 50 VDC	
Circuit Protection	Polarity, surge/shorted output	
CERTIFICATIONS		
	Standard – WEEE/RoHS, CE compliant	EN 61326-1:2001 and 61326-2-3:2006 Waste from Electrical and Electronic Equipment (WEEE) and Restrictions on the use of Hazardous Substances (RoHS)
	Optional - UL, CUL and FM	Class I, II, III, Div. 1, Groups A,B,C,D,E,F&G
PHYSICAL		
Approximate Weight	3.5 lbs. (1588 g) transducer	
Cable Jacket Material	0.05 lbs./ft. (79 g/m) cable Polyurethane (standard)	
	ETFE (optional)	
Cable Pull Strength	200 lbs. (90 kg)	
Cable Number of Conductors	4	
Cable Conductor Size	22 AWG	
Cable Seal	Molded Polyurethane	For polyurethane cable
	FKM Gland	For ETFE cable
TEMPERATURE OUTPUT OPT	ION (not intrinsically safety approved)	
Temperature Range	-20 to 60°C	available for 4-20mA output versions only
Output Signal	4-20mA	
		avoid lock up of the gas tube after a suppression event)

## **MEAS LTB LEVEL TRANSDUCER**

Peak Clamping Voltage	36 Volts	
Response Time	<10 nsecs	
Shunts	20,000 Amperes	

## **Dimensions**

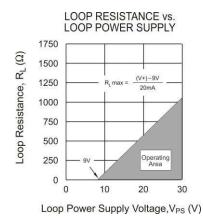


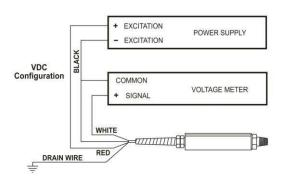
MODEL LTB - GLAND SEAL CONDUIT CONNECTION

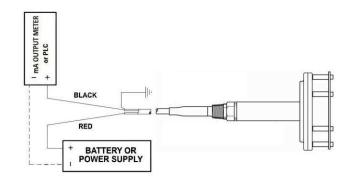
STANDARD PRESSURE RANGES				
Pressure Range (PSI)	Feet H <sub>2</sub> O	LTB Vented		
0-005	11.5 ft	X		
0-010	23.1 ft	X		
0-015	34.6 ft	Х		
0-030	69.2 ft	X		
0-050	115.4 ft	Х		
Custom (whole number) Ranges Available				

## Electrical Termination/Loop Resistance

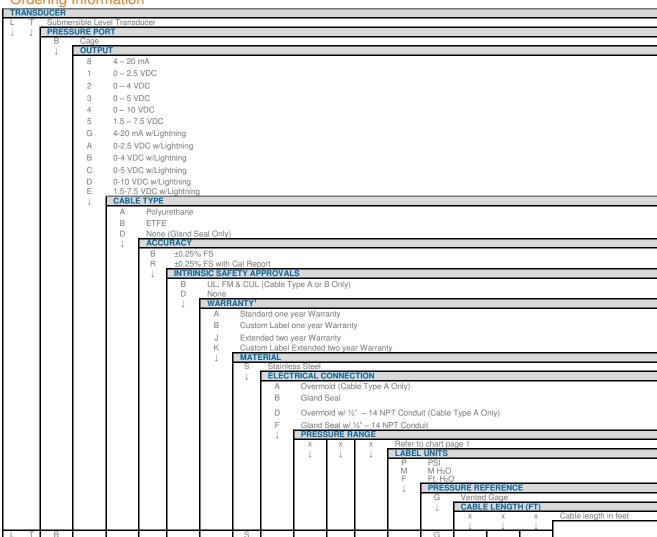
ELECTRICAL TERMINATION					
22AWG CONDUCTORS IN A SHIELDED CABLE WITH VENT TUBE					
4-20 mA	RED	+ EXCITATION			
	BLACK	- EXCITATION			
0-5 VDC	RED	+ EXCITATION			
	BLACK	- EXCITATION			
	WHITE	+ SIGNAL			
ALL	DRAIN WIRE	SHIELD			







## Ordering Information



Contact Measurement Specialties if private labeling is required.

#### **NORTH AMERICA**

Measurement Specialties, Inc., a TE Connectivity company 1000 Lucas Way Hampton, VA 23666 Tel: 1-757-766-1500 Fax: 1-757-766-4297

Fax: 1-757-766-4297 Toll Free: 1-800-745-8008 Email: WL.Sales@te.com

#### **EUROPE**

Measurement Specialties (Europe), Ltd., a TE Connectivity company 26 Rue des Dames 78340 Les Clayes-sous-Bois, France Tel: +33 (0) 130 79 33 00

Fax: +33 (0) 134 81 03 59 Email: customercare.lcsb@te.com

#### **ASIA**

Measurement Specialties (China), Ltd., a TE Connectivity company No. 26 Langshan Road Shenzhen High-Tech Park (North) Nanshan District, Shenzhen 518057 China Tel: +86 755 3330 5088

Fax: +86 755 3330 5099

Email: customercare.shzn@te.com

#### te.com/sensorsolutions

Measurement Specialties Inc., a TE Connectivity company.

Measurement Specialties (MEAS), American Sensor Technologies (AST), TE Connectivity, TE Connectivity (logo) and EVERY CONNECTION COUNTS are trademarks. All other logos, products and/or company names referred to herein might be trademarks of their respective owners.

The information given herein, including drawings, illustrations and schematics which are intended for illustration purposes only, is believed to be reliable. However, TE Connectivity makes no warranties as to its accuracy or completeness and disclaims any liability in connection with its use. TE Connectivity's obligations shall only be as set forth in TE Connectivity's Standard Terms and Conditions of Sale for this product and in no case will TE Connectivity be liable for any incidental, indirect or consequential damages arising out of the sale, resale, use or misuse of the product. Users of TE Connectivity products should make their own evaluation to determine the suitability of each such product for the specific application.

© 2016 TE Connectivity Ltd. family of companies All Rights Reserved.

