











#### **FEATURES**

- Low Installation Torque Sensitivity
- M10x1 or 3/8-24UNF thread
- Specific threads lengths on request
- Integrated Amplifier optional
- Titanium body on request
- Optional IP67 Ingress Protection

## **APPLICATIONS**

- Aerospace
- Test benches
- Oven monitoring equipment
- Cooling regulation systems

# XPC<sub>10</sub>

## High temperature miniature pressure sensor

### **SPECIFICATIONS**

- Ranges10 to 500 bar [150 to 7 500 psi]
- · Absolute, sealed and gauge
- High temp. from -40 up to 220 °C [-40 to 428 °F]
- Stainless steel construction
- For static and dynamic applications
- Linearity up to ±0.25% F.S.

The **XPC10** is a miniature pressure transducer specifically designed to measure static and dynamic pressures in temperatures from -40 to 220 °C [-40 °F to 428 °F] (unamplified models).

Made of stainless steel, the rugged **XPC10** is suitable for corrosive liquids and gases in a wide variety of harsh environments.

For ease of installation and long term performance, this miniature pressure sensor incorporates TE CONNECTIVITY's cutting edge **SanShift**<sup>TM</sup> technology that eliminates zero shifts caused by installation torque.

The core technology of the **XPC10** consists of a foil strain gage wired in a Wheatstone bridge circuit to provide excellent temperature stability. An on-board amplifier is optionally available.

A **PT1000** temperature probe is optionally available for all ranges as a custom design.

On request, Instruction documents can be provided to ease the selection and use of our sensors and provide helpful tips.

## STANDARD RANGES

Ranges (FS)		Pressure Reference			Resonnant	Sensitivity "FSO"	Overpressure	Burst Pressure	
bar	psi	Gauge	Abso.	Sealed	Frequency*	(non amplified)	(rated pressure)	(rated pressure)	
10 <sup>1</sup>	150 <sup>1</sup>	•	•	•	34 kHz	1.2 mV/V	1.5 x FS	3 x FS	
20	300	•	•	•	50 kHz	1.2 mV/V	1.5 x FS	3 x FS	
35	500	•	•	•	70 kHz	1.2 mV/V	1.5 x FS	3 x FS	
50	750	•	•	•	80kHz	1.2 mV/V	1.5 x FS	3 x FS	
70	1K	•	•	•	95 kHz	1.2 mV/V	1.5 x FS	3 x FS	
100	1.5K			•	110 kHz	1.2 mV/V	1.5 x FS	3 x FS	
200	3K			•	155 kHz	1.2 mV/V	1.5 x FS	3 x FS	
350	5K			•	220 kHz	1.2 mV/V	1.5 x FS	3 x FS	
500	7.5K			•	250 kHz	1.2 mV/V	1.5 x FS	3 x FS	

Lower pressure range 5 bar [75 psi] on request as custom design.
 Bandwidth is 600Hz for all A1 amplified version.

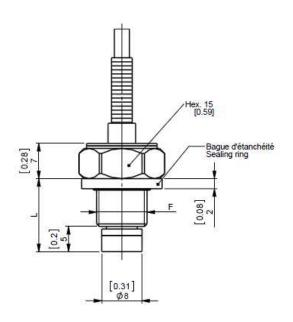
# PERFORMANCE SPECIFICATIONS (all values are typical at ambient temperature 23±3°C)

Parameters	Non amplified	Amplified (A1 opt.)	Notes		
Power supply	10 Vdc regulated	10 to 30 Vdc			
Sensitivity "FSO"	See previous table	4 V ±0.2 V	Signal 0.5 - 4.5V for A1 option		
Zero Offset	±0.05 mV/V 0.5 V ±0.2 V				
Combined Non-Linearity & Hysteresis	±0.5%FS ±0.3%FS ±0.25%FS	FS ≤ 10 bar 10 bar < FS < 100 bar 100 bar ≤ FS			
Operating Temperature (OTR)	-40 to 220°C (-40 to 428°F)	-40°C to 120°C (-40°F to 250°F)			
Compensated Temperature (CTR)	0 to 150°C 0 to 80°C (32 to 300°F) (32°F to 170°F)				
Thermal Zero Shift in CTR (TZS)	< ±1%FS/50°C				
Thermal Sensitivity Shift in CTR (TSS)	< ±1% of reading /50°C				
Input Impedance or consumption	500 Ω nom. < 50 mA				
Output Impedance	350 Ω nom.	1000 Ω			
Ingress Protection	IP50 IP67	Standard or SC option P7 option			
Media – Pressure Port	Fluids compatible with stainless steel				

Insulation under 50Vdc ≥100MΩ

CE certification according to EN 61010-1, EN 50081-1, EN 50082-1.

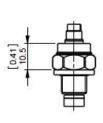
## **DIMENSIONS & WIRING SCHEMATIC**



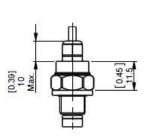


## Dimensions Metric & Imperial

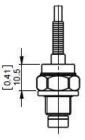
	XPC10-M	XPC10-X			
F (thread)	M10x1	3/8-24UNF			
L (mm)	14.5	13.1			
L (in)	[0.57]	[0.52]			



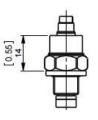
XPC10-\*-SC



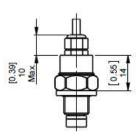
XPC10-\*-P7



XPC10-\*-A1

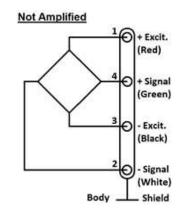


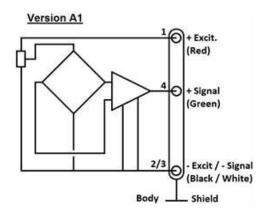
XPC10-\*-A1-SC



XPC10-\*-A1-P7

#### WIRING AND CONNECTOR OPTION





#### Notes:

- 1. Recommended Tightening Torque: 5 to 8 Nm (44 to 88 lbf.in)
- 2. Sealing: One Self-centred "FKM" sealing ring Ø 16x2 is supplied with the sensor. Operating temperature is 30°C to 200°C [-20°F to 390°F] static; down to -40°C to 220°C [-40°F to 428°F] for short durations.
- 3. Electrical connection: Standard = 2m of shielded sable ø3mm with 4 wires AWG30, Silicon jacket SC option = Integral connector ref. OMNETICS CMR-02D-04P supplied with mating plug CMR-02-B-04S wired with 2m of cable (FMC-COM-4B-L2M)

## **OPTIONS**

ZI: Zero shift in CTR <0.75% F.S. / 50 °C [/100 °F]

**Z02**: CTR -40 to 60 °C [-40 to 140 ° F]

**Z35**: CTR 20 to 120 °C [70 to 250 ° F]

Z38: CTR +20°C à +200°C [70 to 390°F] (not compatible with A1 and P7 option)

SC: Connector output, mating plug supplied with 2 m cable [6.6 ft]

P7: IP67 protection / -20°C to +150°C [0°F to 300°F] (not compatible with gauge model)

L00M: special cable length, replace "00" with total length in meters (standard length 2,0 m [6,6 ft])

### ORDERING INFORMATION

XPC10	-	M	-	A1	-	20B		G	-	/L5M
Model	-	Mounting thread	-	Output signal	1	Pressure Range		Pressure reference	-	Options
XPC10		<b>M</b> : M10x1 <b>X</b> : 3/8-24UNF		(none) : bridge (mV) A1 : 0,5 to 4,5V		10B 20B 35B 50B 70B 100B 200B 300B 500B	150P 300P 500P 750P 1KP 1.5KP 3KP 5KP 7.5KP	A: absolute G: gauge S: sealed		ZI Z02 Z35 Z36 SC P7 L00M

**Psi** range models only supplied with imperial thread **Bar** range models only supplied with metric thread.

#### **NORTH AMERICA**

Measurement Specialties, Inc., a TE Connectivity Company Vibration Design Center 32 Journey - Suite 150 Aliso Viejo, CA 92656 United States USA Tel: 1-949-716-0877 t&m@meas-spec.com

#### **EUROPE**

Measurement Specialties (Europe), Ltd., a TE Connectivity Company 26 Rue des Dames 78340 Les Clayes-sous-Bois, France Tel: +33 (0) 130 79 33 00 Fax: +33 (0) 134 81 03 59 cs.lcsb@meas-spec.com

#### **ASIA**

Measurement Specialties (China), Ltd., a TE Connectivity Company No. 26 Langshan Road Shenzhen High-Tech Park (North) Nanshan District, Shenzhen 518057 China Tel: +86 755 3330 5088

Tel: +86 755 3330 5088 Fax: +86 755 3330 5099 pfg.cs.asia@meas-spec.com

#### TE.com/sensorsolutions

Measurement Specialties, Inc., a TE Connectivity company

Measurement Specialties, TE Connectivity, TE Connectivity (logo) and EVERY CONNECTION COUNTS are trademarks. All other logos, products and/or company names referred to herein might be trademarks of their respective owners.

The information given herein, including drawings, illustrations and schematics which are intended for illustration purposes only, is believed to be reliable. However, TE Connectivity makes no warranties as to its accuracy or completeness and disclaims any liability in connection with its use. TE Connectivity's obligations shall only be as set forth in TE Connectivity's Standard Terms and Conditions of Sale for this product and in no case will TE Connectivity be liable for any incidental, indirect or consequential damages arising out of the sale, resale, use or misuse of the product. Users of TE Connectivity products should make their own evaluation to determine the suitability of each such product for the specific application.

© 2015 TE Connectivity Ltd. family of companies All Rights Reserved