



23 AND 33

Standard

SPECIFICATIONS

- PC Board Mountable Pressure Sensor
- 0-100 mV Output
- Current Excitation
- Gage and Differential
- Temperature Compensated

The 23 and 33 are temperature compensated, piezoresistive silicon pressure sensors packaged in a TO-8 configuration. It provides excellent performance and long-term stability.

Gage and absolute pressure ranges from 0-2 to 0-250 psi are available. Integral temperature compensation is provided over a range of 0-50°C using laser-trimmed resistors. An additional laser-trimmed resistor is included to normalize pressure sensitivity variations by programming the gain of an external differential amplifier. This provides sensitivity interchangeability of $\pm 1\%$.

Please refer to the 23 and 33 1 psi datasheets for low pressure applications.

FEATURES

TO-8 Package

0°C to 50°C Compensated
 Temperature Range
±0.1% Non Linearity

1.0% Interchangeable Span
 (provided by gain set resistor)

Solid State Reliability

APPLICATIONS

Medical Instruments
Process Control
Factory Automation
Handheld Calibrators
Airspeed Measurement

STANDARD RANGES

	23	33
Range	psig	psid
0 to 2	•	•
0 to 5	•	•
0 to 10	•	•
0 to 15	•	•
0 to 30	•	•
0 to 50	•	•
0 to 100	•	•
0 to 250	•	•

PERFORMANCE SPECIFICATIONS

Supply Current: 1.5mA

Ambient Temperature: 25°C (unless otherwise specified)

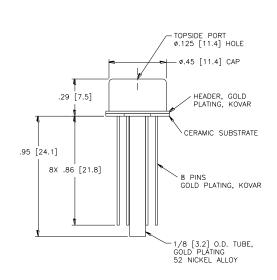
PARAMETERS	MIN	TYP	MAX	UNITS	NOTES	
Span	75	100	150	mV	1	
Span (2psi version)	30		60	mV	1	
Zero Pressure Output	-2		2	mV		
Pressure Non Linearity	-0.1	±0.05	0.1	%Span	2	
Pressure Hysteresis	-0.05	±0.01	0.05	%Span		
Input & Output Resistance	2500	4400	6000	Ω		
Temperature Error – Span	-0.5	±0.3	0.5	%Span	3	
Temperature Error – Zero	-0.5	±0.1	0.5	%Span	3	
Thermal Hysteresis – Zero		±0.1		%Span	3	
Supply Current		1.5	2.0	mA		
Response Time (10% to 90%)		1.0		mS	4	
Output Noise (10Hz to 1kHz)		1.0		μV p-p		
Insulation Resistance (50 Vdc)	50			МΩ	5	
Long Term Stability (Offset & Span)		±0.2		%Span	6	
Pressure Overload			3X	Rated	7	
Compensated Temperature	0		50	°C		
Operating Temperature	-40		+125	°C		
Storage Temperature	-50		+150	°C		
Weight			3	grams		
Solder Temperature	250°C Max 5 S	ec.				
Media		Non-Corrosive Dry Gases Compatible with Silicon, Pyrex, RTV, Gold, Nickel, and Aluminum				

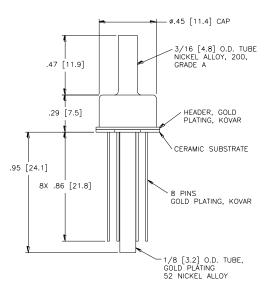
Notes

- 1. Ratiometric to supply current.
- 2. Best fit straight line.
- 3. Maximum temperature error between 0°C and 50°C with respect to 25°C. For 2 psi devices, Temperature Error Zero is ±1.25%.
- 4. For a zero-to-full scale pressure step change.
- 5. Minimum resistance between case and pins.
- 6. Long term stability over a one year period with constant current and temperature.
- 7. For topside applications, 2X maximum for 250 psi device, 20 psi maximum for 2 and 5 psi devices. For backside applications, 3X not to exceed 100 psi on all ranges.

DIMENSIONS

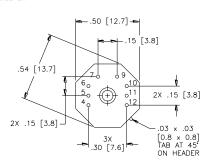
DIMENSIONS ARE IN INCHES [mm]



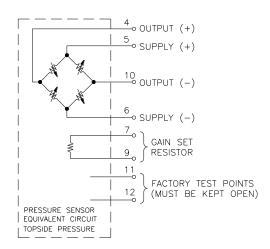


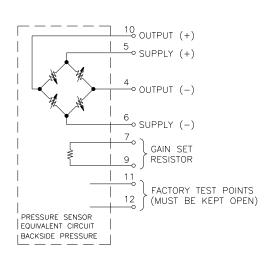
MODEL 33

MODEL 23

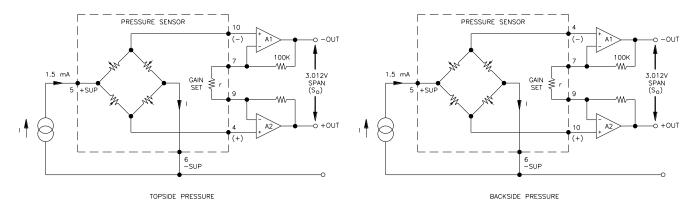


CONNECTIONS

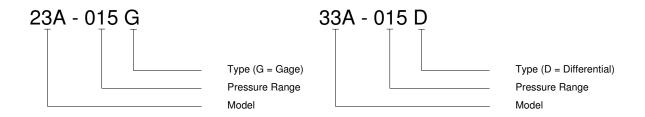




APPLICATION SCHEMATIC



ORDERING INFORMATION



NORTH AMERICA

Measurement Specialties, Inc., a TE Connectivity Company 45738 Northport Loop West Fremont, CA 94538 Tel: 1-800-767-1888 Fax: 1-510-498-1578

Sales: pfg.cs.amer@meas-spec.com

EUROPE

Measurement Specialties (Europe), Ltd., a TE Connectivity Company 26 Rue des Dames 78340 Les Clayes-sous-Bois, France Tel: +33 (0) 130 79 33 00 Fax: +33 (0) 134 81 03 59

Sales: pfg.cs.emea@meas-spec.com

ASIA

Measurement Specialties (China), Ltd., a TE Connectivity Company No. 26 Langshan Road Shenzhen High-Tech Park (North) Nanshan District, Shenzhen 518057 China

Tel: +86 755 3330 5088 Fax: +86 755 3330 5099

Sales: pfg.cs.asia@meas-spec.com

TE.com/sensorsolutions

Measurement Specialties, Inc., a TE Connectivity company.

Measurement Specialties, TE Connectivity, TE Connectivity (logo) and EVERY CONNECTION COUNTS are trademarks. All other logos, products and/or company names referred to herein might be trademarks of their respective owners.

The information given herein, including drawings, illustrations and schematics which are intended for illustration purposes only, is believed to be reliable. However, TE Connectivity makes no warranties as to its accuracy or completeness and disclaims any liability in connection with its use. TE Connectivity's obligations shall only be as set forth in TE Connectivity's Standard Terms and Conditions of Sale for this product and in no case will TE Connectivity be liable for any incidental, indirect or consequential damages arising out of the sale, resale, use or misuse of the product. Users of TE Connectivity products should make their own evaluation to determine the suitability of each such product for the specific application.

© 2015 TE Connectivity Ltd. family of companies All Rights Reserved.