



### **Features**

- 3.5" OD allows for installation in a 4" pipe
- Custom polyurethane or ETFE cable lengths
- $\bullet$  Level ranges up to 115 ft. (35 m)  $H_2O$
- Integral diaphragm protector
- Optional lifetime lightning protection

## **Applications**

- · Lift station monitoring
- Pump control
- Slurry tank liquid level
- Wastewater

# **KPSI 745**

- Submersible level transducer
- ±0.25% FSO static accuracy
- Two year warranty

The KPSI 745 Submersible Hydrostatic Level Transducer is specifically designed to meet the rigorous environments encountered in a slurry or highly viscous application and can be installed in a 4" pipe. It provides precision depth measurement under most hostile conditions.

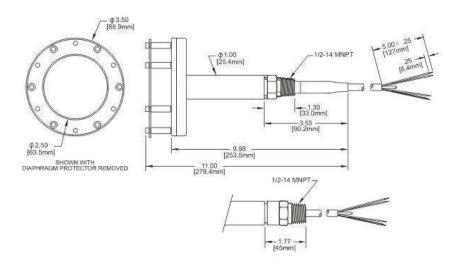
Every KPSI Transducer utilizes a highly accurate pressure sensor assembly specifically designed for hostile fluids and gases. The assembly is integrated with supporting electronics in a durable waterproof housing constructed of 316 stainless steel. The attached electrical cable is custom manufactured and includes para-aramid synthetic fiber members to prevent errors due to cable elongation, and a unique water block feature that self-seals in the event of accidental cuts to the cable. Each transducer is shipped with our SuperDry Vent Filter that prevents moisture from entering the vent tube for at least one year without maintenance, even in the most humid environments

## **Specifications**

PARAMETER		COMMENT
LEVEL RANGES		
Full Scale Level Ranges (Intermediate level ranges are available)	10 thru 115 ft. H <sub>2</sub> O (3 thru 35 m H <sub>2</sub> O)	Vented Gage Reference
Proof Pressure	1.5 x FS	
Burst Pressure	2.0 x FS	
STATIC PERFORMANCE		
Static Accuracy (Combined effects of non-linearity, hysteresis and repeatability, best fit straight line method)	±0.25% FSO	BFSL method
Resolution	+0.0001% FS	
ENVIRONMENTAL		
Wetted Materials	316 SS; PTFE; FKM Polyurethane or ETFE	
Compensated Temp Range	0 to 50°C	
Thermal Error (Maximum allowable deviation from the Best Fit Straight Line due to a change in temperature)	±0.10% FSO/ºC	Worse case for level ranges > 23' (7 m) $H_2O$ Prorated for level ranges <=23' (7 m) $H_2O$

Operating Temp Range	-20 to 60 °C	When attached to polyurethane cable
Protection Rating	IP 68, NEMA 6P	
ELECTRICAL		
Excitation	9-28 V – VDC output	0-5 V, 0-2.5 V, 0-4 V
	9-28 V – mA output	4-20
	15-28 V – VDC output	0-10 V
	10-28 V – VDC output	1.5-7.5 V
Input Current	20 mA max.	For mA output
	3.5 mA max.	For VDC output
Output	4-20 mA, 0-5 VDC, 0-2.5 VDC,	For ranges $< 5$ ft. (1.5 m) $H_2O$ ,
	0-4 VDC, 0-10 VDC, 1.5-7.5 VDC	only 4-20 mA output is available
Zero Offset	±0.25 mA for mA output	
	< 0.25 VDC for VDC output	
Output Impedance	See loop diagram for mA output	
	20 ohm for VDC output	
Insulation Resistance	100 mega ohm at 50 VDC	
Circuit Protection	Polarity, surge/shorted output	
CERTIFICATIONS		
	CE compliant	EN 61326-1:2001 and 61326-2-3:2006
	UL, CUL and FM	Class I, II, III, Div 1, Groups A,B,C,D,E,F&G
	WEEE/RoHS	Waste from Electrical and Electronic Equipmen (WEEE) & Restrictions on use of Hazardous Substances (RoHS)
PHYSICAL		
Approximate Weight	2.25 lbs. (1020.58 g) transducer 0.05	
Approximate Weight	lbs./ft. (79 g/m) cable	
Oalala Janlant Matadal	Polyurethane (Standard)	
Cable Jacket Material	ETFE (Optional)	
Calala Dull Chranath	200 lbs. (90 kg)	
Cable Pull Strength	4	
Cable Number of Conductors	<u> </u>	
Cable Conductor Size	22 AWG	
Cable Seal	Molded Polyurethane	For polyurethane cable
	FKM Gland	For ETFE cable
TEMPERATURE OUTPUT OPTION (not	ntrinsically safety approved)	
Temperature Range	-20 to 60°C	Available for 4-20mA output versions only
Output Signal	4-20mA	
Temperature Measurement Accuracy	±4°C	±1°C with single point calibration
LICHTNING PROTECTION (P.	and to be limited to d FOre A to an included	of the area take of the accommodate county
	needs to be limited to 150mA to avoid lock up	or the gas tube after a suppression event)
Life Expectancy	>1,000 Operations	
Peak Clamping Voltage	36 Volts	
Response Time	<10 nsecs	

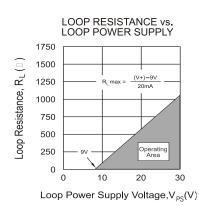
## **Dimensions**



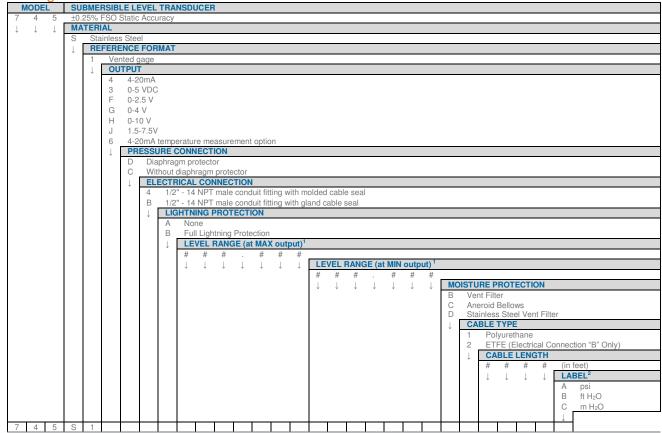
### **Molded Cable Seal Configuration for Polyurethane Cable**

# Electrical Termination / Loop Resistance

ELECTRICAL TERMINATION				
22AWG CONDUCTORS IN A SHIELDED CABLE WITH VENT TUBE				
4-20 mA	RED BLACK	+ EXCITATION - EXCITATION		
0-5 VDC	RED BLACK WHITE	+ EXCITATION - EXCITATION + SIGNAL		
ALL	DRAIN WIRE	SHIELD		



### Ordering Information



The part number requires two level range limits, corresponding to the maximum and minimum analog outputs of the transducer, to be specified in **pounds per square inch (psi)** to three decimal places. The lower level range is typically 000.000 unless otherwise required. For reverse output requirements, enter the lower level range for the maximum output signal and the upper range for the minimum output. Use the following conversion factors: Ft. H<sub>2</sub>O / 2.3073 = psi // m H<sub>2</sub>O / 0.703265 = psi Examples: 10 ft. H<sub>2</sub>O / 2.3073 = 4.334 psi (Enter 004.334 in the part number), 10 m H<sub>2</sub>O / 0.703265 = 14.219 psi (Enter 014.219 in the part number) For sealed gage reference add local atmosphere when converting to psi. Contact PSI for assistance. Example:10 ft. H<sub>2</sub>O / 2.3073 +14.7 = 19.034 psi (Enter 019.034 in the part number) Units of measure on standard MEAS label. Contact Measurement Specialties if private labeling is required. Notes

#### **NORTH AMERICA**

Measurement Specialties, Inc., a TE Connectivity company 1000 Lucas Way Hampton, VA 23666 Tel: 1-757-766-1500 Fax: 1-757-766-4297 Toll Free: 1-800-745-8008

#### **EUROPE**

Measurement Specialties (Europe), Ltd., a TE Connectivity company 26 Rue des Dames 78340 Les Clayes-sous-Bois, France Tel: +33 (0) 130 79 33 00 Fax: +33 (0) 134 81 03 59 Email: customercare.lcsb@te.com

## **ASIA**

Measurement Specialties (China), Ltd., a TE Connectivity company No. 26 Langshan Road Shenzhen High-Tech Park (North) Nanshan District, Shenzhen 518057 China Tel: +86 755 3330 5088

Fax: +86 755 3330 5099 Email: customercare.shzn@te.com

### te.com/sensorsolutions

Email: WL.Sales@te.com

Measurement Specialties Inc., a TE Connectivity company.

Measurement Specialties (MEAS), American Sensor Technologies (AST), TE Connectivity, TE Connectivity (logo) and EVERY CONNECTION COUNTS are trademarks. All other logos, products and/or company names referred to herein might be trademarks of their respective owners.

The information given herein, including drawings, illustrations and schematics which are intended for illustration purposes only, is believed to be reliable. However, TE Connectivity makes no warranties as to its accuracy or completeness and disclaims any liability in connection with its use. TE Connectivity's obligations shall only be as set forth in TE Connectivity's Standard Terms and Conditions of Sale for this product and in no case will TE Connectivity be liable for any incidental, indirect or consequential damages arising out of the sale, resale, use or misuse of the product. Users of TE Connectivity products should make their own evaluation to determine the suitability of each such product for the specific application.

© 2016 TE Connectivity Ltd. family of companies All Rights Reserved.

