





FEATURES

- Liquid and gas media compatible with Stainless Steel
- Miniature design (body ø11 mm)
- IP66 rating

APPLICATIONS

- Motorsports
- Downhole Exploration
- Hydraulic Pressures
- Transportation

EPRB-1

Miniature Pressure Transducer

SPECIFICATIONS

- Ranges from 3.5 to 700 bar (50 to 10,000 psi)
- Unique pressure reference version Absolute
- Combined linearity & hysteresis < 0.25%
- Operating temperature up to 150 °C (300 °F)
- 0.5 to 4.5V amplified output

EPRB-1 is an ultra miniature pressure transducer, he is made of 100% stainless steel welded construction. It is designed for severe environment where minimum size and light weight are required.

EPRB-1 models have amplified output, either 5Vdc ratiometric or 8-30Vdc for use on vehicle, military, test equipment or on a test bench.

On request, Instruction documents can be provided to ease the selection and use of our sensors and provide helpful tips.

STANDARD RANGES

Ranges (FS)		Pressure Reference	Pressure Overload	Burst Pressure		
bar	psi	abs. (type3)	(rated pressure)	(rated pressure)		
3.5	50	•	2 x FS	3 x FS		
6	100	•	2 x FS	3 x FS		
10	150	•	2 x FS	3 x FS		
20	300	•	2 x FS	3 x FS		
35	500	•	2 x FS	3 x FS		
60	1K	•	2 x FS	3 x FS		
100	1.5K	•	2 x FS	3 x FS		
200	3K	•	2 x FS	3 x FS		
350	5K	•	2 x FS	3 x FS		
700	10K	•	1.5 x FS	2 x FS		

PERFORMANCE SPECIFICATIONS (typical values at temperature 23±3°C)

PARAMETERS	VALUES	NOTES				
Supply Voltage	Version U: 8 to 32 Vdc Version R: 5 Vdc reg.					
Max Current	< 8 mA					
Non-Repeatability	±0.05% FS					
Combined Non-Linearity & Hysteresis	± 0.25% FS					
Long term stability	Zero Offset = 0.1%FS/year Sensitivity = 0.1%/year					
Bandwidth (-3 dB)	400 Hz					
Thermal Zero Shift "TZS" in CTR	±2% FS /100°C ± 1%FS /100° C	Ranges ≤ 10 bar or 150 psi Ranges > 10 bar or 150 psi				
Thermal Sensitivity Shift "TSS" in CTR	±1.5% /100°C ± 1% /100° C	Ranges ≤ 10 bar or 150 psi Ranges > 10 bar or 150 psi				
Operating Temperature Range (OTR)	-40° C to 150° C					
Compensated Temperature Range (CTR)	0° C to 100° C					
Sensitivity "FSO"	4V ± 50mV	Signal 0.5 to 4.5V for 0 to FS				
Zero Offset	0.5V ±100mV 0.5V ± 50mV	Ranges ≤ 10 bar or 150 psi Ranges > 10 bar or 150 psi				
Vibration	2g (10Hz to 60Hz) and 20g (60Hz to 1 KHz)					
Shock (1/2 sine)	50g (11 ms) and 200g (6 ms)					
Weight (without cable)	13 g + 20 g per meter of cable					
Ingress Protection	IP66					

CE compliance

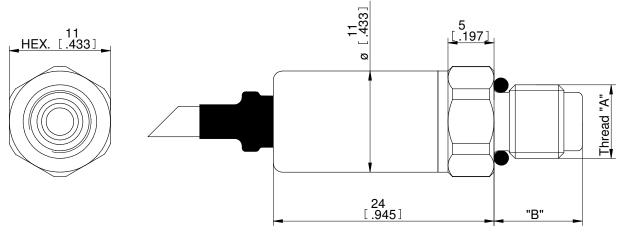
EN55022 Emissions Class A & B

IEC61000-4-2 Electrostatic Discharge Immunity (1kV contact)

IEC61000-4-3 EM Field Immunity (3V/m)

IEC61000-4-4 Electrical Fast Transient Immunity (1kV)

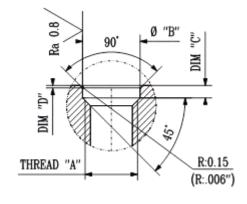
DIMENSIONS



PHYSICAL (SEE BLOCK DIAGRAM)						
MODEL	THREAD "A"	THREAD LENGTH "B"	O-RING SUPPLIED	RECOMMENDED INSTALLATION TORQUE		
N	M5x0.8	8.6 (.34")	Ø3.5x1.5 FKM Fluoroelastomer	1 Nm (2 Nm max.)		
V	10-32 UNF-2A	8.6 (.34")	Ø3.5x1.5 FKM Fluoroelastomer	1 Nm (2 Nm max.)		
S	M8X1	9.6 (.38")	Ø6.35x1.6 FKM Fluoroelastomer	2.5 Nm (5 Nm max.)		
Q	5/16-24 UNF-2A	9.6 (.38")	Ø6.35x1.6 FKM Fluoroelastomer	2.5 Nm (5 Nm max.)		

INSTALLATION & CONNECTION

RECOMMENDED MOUNTED PORT							
Thread "A"	Dim. "B"	Dim. "C"	Dim. "D"				
M5x0.8	5.6 mm	1.5 mm	0.2 mm				
10-32 UNF	0.22"	0.060"	0.01"				
M8x1	8.8 mm	1.9 mm	0.4 mm				
5/16-24 UNF-2A	0.35"	0.075"	0.015"				

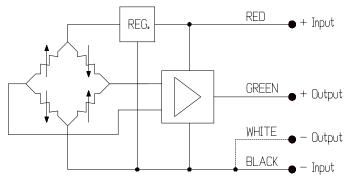


Tolerances on dimensions = ± 0.05 mm (0.002")

WIRING:

Standard: 1 meter of unshielded cable 3 x AWG24

Option **SC00M**: shielded cable 4 x AWG26 (Replace "00" with total length in meter; The shield is not connected to sensor's body)



OPTIONS AND ACCESSORIES

OPTIONS	CODES	DESCRIPTIONS		
Compensated Temperature Ranges	Z 1	-20° C to 40° C		
	Z35	+20° C to 120° C		
Shielded cable (4 leads x AWG26)	SC00M	Replace "00" with total length in meters (SC1M; SC3M; SC5M)		
Acceptance Test Report	ATR	ATR for a complete Acceptance Test Report provided with transducer		

ORDERING INFORMATION

EPRB-1	-	V	U	3	3	-	500P	-	/Z1/SC5M
Model	-	Pressure Port	Supply Voltage	Output Signal	Pres. Ref.	-	Range/Unit	-	Options
EPRB-1	-	N = M5x0.8 V = 10-32 UNF S = M8x1 Q = 5/16-24 UNF	U = 8 to 32 VDC R = 5 VDC reg.	3 = 0.5 to 4.5 V	3 = Absolute	-	3.5B 50P 6B 100P 10B 150P 20B 300P 35B 500P 60B 1KP 100B 1.5KP 200B 3KP 350B 5KP 700B 10KP	-	/Z1 /Z35 /SC00M /ATR

The **psi** range models are only supplied with imperial thread design. The **bar** range models are only supplied with metric thread design.

NORTH AMERICA

Measurement Specialties, Inc., a TE Connectivity Company Vibration Design Center 32 Journey - Suite 150 Aliso Viejo, CA 92656 United States USA Tel: 1-949-716-0877 Fax: 1-949-916-5677 t&m@meas-spec.com

EUROPE

Measurement Specialties (Europe), Ltd., a TE Connectivity Company 26 Rue des Dames 78340 Les Clayes-sous-Bois, France Tel: +33 (0) 130 79 33 00 Fax: +33 (0) 134 81 03 59 Cs.lcsb@meas-spec.com

ASIA

Measurement Specialties (China), Ltd., a TE Connectivity Company No. 26 Langshan Road Shenzhen High-Tech Park (North) Nanshan District, Shenzhen 518057 China

Tel: +86 755 3330 5088 Fax: +86 755 3330 5099

Sales: pfg.cs.asia@meas-spec.com

TE.com/sensorsolutions

Measurement Specialties, Inc., a TE Connectivity company.

Measurement Specialties, TE Connectivity, TE Connectivity (logo) and EVERY CONNECTION COUNTS are trademarks. All other logos, products and/or company names referred to herein might be trademarks of their respective owners.

The information given herein, including drawings, illustrations and schematics which are intended for illustration purposes only, is believed to be reliable. However, TE Connectivity makes no warranties as to its accuracy or completeness and disclaims any liability in connection with its use. TE Connectivity's obligations shall only be as set forth in TE Connectivity's Standard Terms and Conditions of Sale for this product and in no case will TE Connectivity be liable for any incidental, indirect or consequential damages arising out of the sale, resale, use or misuse of the product. Users of TE Connectivity products should make their own evaluation to determine the suitability of each such product for the specific application.

© 2015 TE Connectivity Ltd. family of companies All Rights Reserved.