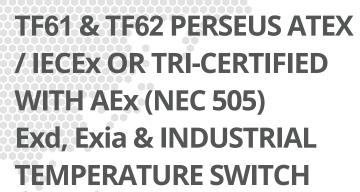
# **PERSEUS TEMPERATURE**

## **CAPILLARY SWITCH**



This range of switches features a robust high quality housing with 1 or 2 sealed SPDT microswitches and has been designed for use in environments where explosive gases can be present (e.g. gas fields, oil rigs & chemical plants etc).

One of the benefits of the Perseus range is the separation of the flameproof and adjustment chambers allowing adjustment of the set point with power on and the switch in operation.





## **FEATURES**

- Black anodised aluminium switchcase to IP67 standards.
- Internal adjustment scale.
- SIL 2 IEC61508 proven reliability.
- Single or dual microswitch option.
- Settings from -30 to +240°C
  Standard length 3 metres; others available

- ATEX/IECEx/AEx Flameproof version
  CE II2G Exd IIC
  T6 Ta = 50 to +74°C & T5 Ta = 50 to
  +89°C. (with or without resistors)
- ATEX/IECEx/AEx Intrinsically safe
  CE II1G Exia IIC
  T6 50 to +78°C, T5 +93°C, T4 +128°C
  (without resistors)
- ATEX/IECEx/AEx Intrinsically safe
  CE II1G Exia IIC
  T5 50 to +72°C & T4 50 to +122°C
  (with resistors)
- Wetted parts NACE MR-01-75 compliant

| ADJUSTMENT    | MAXIMUM             | DEADBAND | CAPILLARY | Min. bulb length according to capillary length |         |          |
|---------------|---------------------|----------|-----------|--|---------|----------|
| RANGE<br>(°C) | TEMPERATURE<br>(°C) | (°C)     | CODE      | 2m - 4m  | 5m - 7m | 8m - 10m |
| -30 TO 0      | 40                  | <15      | 40        | 100  | 100     | 100      |
| -20 TO +20    | 70                  | <15      | 41        | 100  | 150     | 200      |
| 0 TO 45       | 80                  | <15      | 42        | 100  | 150     | 200      |
| 20 TO 90      | 120                 | <15      | 45        | 100  | 150     | 200      |
| 40 TO 120     | 145                 | <15      | 43        | 100  | 100     | 100      |
| 100 TO 180    | 200                 | <15      | 44        | 100  | 100     | 100      |
| 160 TO 240    | 280                 | <15      | 46        | 100  | 100     | 100      |

(Dimensions in mm)

**Repeatibility**: +/-1.5% of range (at operating temperature up to 40°C)

Calibration rate : without thermowell 2°C per minute rate of

change.

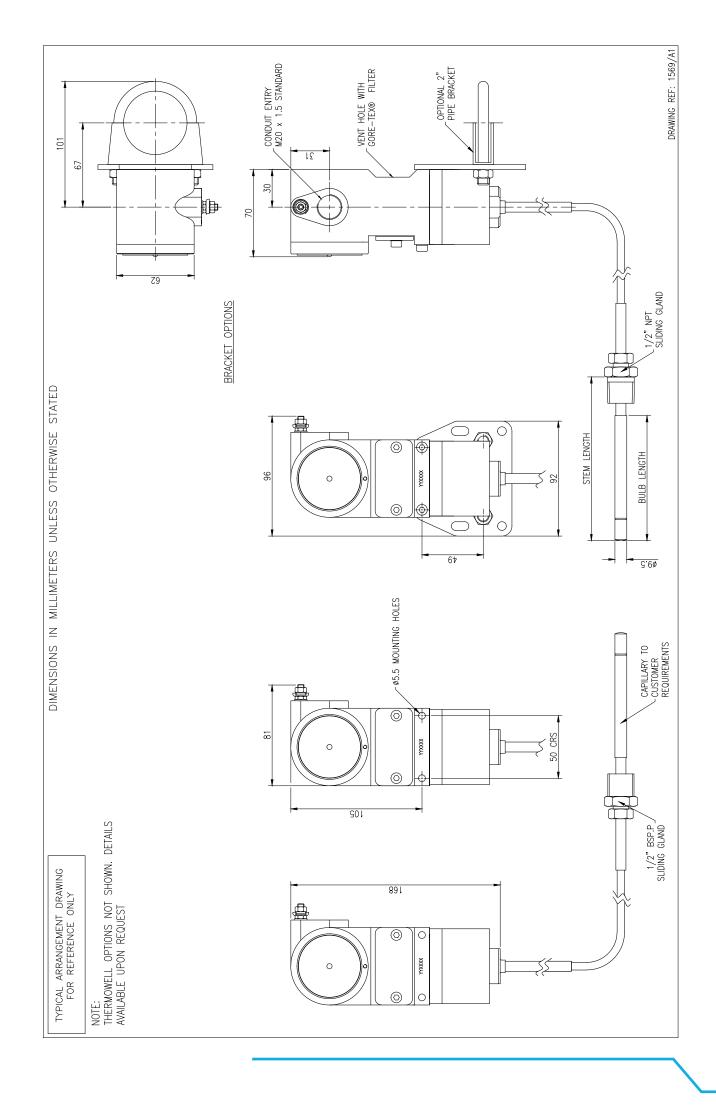
Max. working pressure: 35 bar standard. 420 bar high

pressure

**Temperature Limitations:** 

Ambient : -40 to +85°C standard Process : -40 to max on table Storage : -40 to +85°C

#### PART NUMBER BREAKDOWN **MICROSWITCH CAPILLARY** STEM LENGTH **ELECTRICAL TF61** = 1 X SPDT CODE 1 = 150mm - STANDARD **CONNECTION ENTRY 2** = 250mm, 4 = 400mm **B** = RIGHT HAND SIDE REFER TO **TF62** = 2 X SPDT TABLE ON 6 = 600 mmDual switches are mechanically linked **PREVIOUS** (150mm NOT AVAILABLE to give DPDT switching action **PAGE** WITH 150mm OR 200mm THERMOWELL LENGTH **BULB LENGTH** 100 = 100mm STANDARD X = STD BRKIF NOT REQUIRED LEAVE E = 2" PIPE BRK BLANK TF615AB/43 5 = WITH THERMOWELL **CAPILLARY LENGTH THERMOWELL** 6 = NO THERMOWELL 2 METRES MINIMUM CONNECTION 10 METRES MAXIMUM **PA** = 1/2" BSP.P **PB** = 1/2" NPT CASE MATERIAL **SLIDING GLAND THREAD** PD = 3/4" BSP.PA = ALUMINIUM SWITCHCASE 3 = 1/2" BSP.P **PE** = 3/4" NPT 6 = 1/2" NPT **PF** = 1" BSP.P CERTIFICATION PG = 1" NPT **ELECTRICAL CONNECTIONS** A = INDUSTRIAL = M20 LEAVE BLANK O = ATEX/IECEX Exia INTRINSICALLY C = 1/2" NPT ADAPTER SAFE F = M25 ADAPTER B = ATEX/IECEx Exd FLAMEPROOF C = TRI-CERTIFIED Exd FLAMEPROOF THERMOWELL CONNECTION (HIGH PRESSURE) **D** = TRI-CERTIFIED Exia INTRINSIC. **HA** = 1/2" BSP.P **HB** = 1/2" NPT **HC** = 3/8" BSP.P **HD** = 3/4" BSP.P **HE** = 3/4" NPT **HF** = 1" BSP.P **HG** = 1" NPT SAFE



# **PERSEUS ATEX & IECEx Exd, Exia &**

#### **INDUSTRIAL SWITCHES**

#### INTRODUCTION

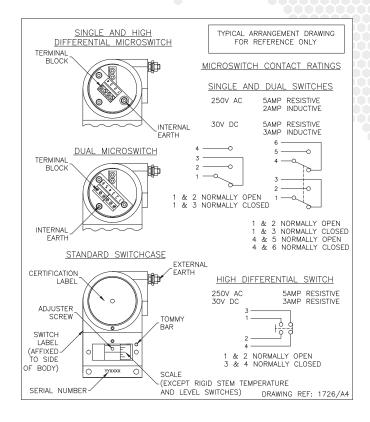
The Perseus **pressure**, **vacuum**, **differential pressure**, **temperature**, **and level** switches are designed for use in environments where explosive gases can be present (e.g. Gas fields, Oil rigs and Chemical plants etc.) and have been ATEX and IECEx certified as detailed overleaf (SIL2 - IEC61508 proven reliability).

These switches are manufactured from a high quality casting which offers robust construction and protection to IP67 for use within heavily polluted industrial environments. A special feature of the instruments is the separation of the flameproof and adjustment compartments allowing for safe on-site adjustment of the set point with power on and the switch in operation.

Perseus Exd switches must be installed in accordance with BS EN 60079-14

#### **CALIBRATION**

The design features a simple form of adjustment against a calibrated scale. This enables a user to order switches set at a predetermined point or stock a mid range setting and adjust switches to suit the particular application. The set point can be safely adjusted with the switch electrically live. Adjustment is made by removing the access cover and rotating the set point adjuster using the supplied tommy bar stowed to the right of the scale plate. The setting is read from the centre of the set point adjuster against the calibrated scale. Rotation to the left will increase the set point and to the right decrease it.



## TECHNICAL SPECIFICATION

Switchcase & covers: Black anodised aluminium case and 316 stainless steel adjustment cover.

**Microswitch:** 1 x SPCO/SPDT or 2 x SPCO/SPDT gold flashed silver contacts. Dual switches are mechanically linked to provide DPDT switching action, reset of switches could be up to 3% apart. Dual microswitches may increase deadband by a factor of two.

Microswitch rating: 5 Amps @ 250 VAC resistive, 2 Amps @ 250 VAC inductive

5 Amps @ 30VDC resistive, 3 Amps @ 30 VDC inductive

**Electrical Connections:** Terminals suitable for cable 0.5 - 2.5 mm<sup>2</sup>.

(Max 1.5 mm<sup>2</sup> for dual microswitch version)

Electrical Conduit Entry: M20 x 1.5 ISO. ½" NPT via adaptors

Environmental Protection: IP67 in accordance with BS EN 60529: 1992 & IEC 60529: 2001.

Vibration and shock parameters: Switches were subjected Lloyds Register Test Specification 1, section 13 BS EN

60068-2-6: 1996 (Test Fc vibration) and BS EN 60068-2-27: 1995 (Test Ea shock).

Temperature Limitations: Pressure, Vacuum and Differential Pressure.

**Process:** Diaphragm actuated (unless otherwise stated) -30 to +100°C (Nitrile) or -20 to +150 Deg.C (Viton). Piston actuated -30 to 100°C (Nitrile), -20 to +150°C (Viton), -50 to +150°C (PTFE) or -30 to +125°C (EPDM).

Ambient: -50 to +85°C (standard). Storage: -50 to +85 Deg.C

(For temperature, level and flow switches please refer to specific pages).

Certification: Switches can be supplied for gas environments.

ATEX/IECEx certified Exd Flameproof - Gas (with or without resistors)

CE Ex II2G Exd IIC T\* Gb. T6 Tamb -50°C to +74°C. T5 Tamb -50°C to +89°C.

Special conditions for safe use. 1) No modifications must be made to the flamepaths of the unit without consultation of the drawings. 2) When conduit is utilised it must be sealed in accordance with Clause 13.2.2 of EN 60079-1:2007 with a suitably approved (Ex d IIC Gb) conduit sealing devise. 3) Suitably rated cable must be selected based on T Class shown above. 4) Only suitably certified Ex d IIC Gb cable glands to be used.

#### ATEX/IECEx certified Exia Intrinsically Safe - Gas

CE Ex II1G Exia IIC T6 Ta -50 to +78°C, T5 Ta +93°C, T4 Ta +128°C or

CE Ex II1G Exia IIC T5 Ta -50 to +72°C, T4 Ta +122°C (with resistors).

Special conditions for safe use. 1) Aluminium may only be used when the ignition hazardous assessment shows there is no risk of ignition from incendive impact or abrasion sparks.

**AEX certification** is available on medium pressure, metal diaphragm and high pressure switches and rigid stem temperature switches.

Accuracy: +/-1% at 20°C.

# ABOUT PYROPRESS

Our products are designed to work in demanding and hazardous environments which require fast and cost effective solutions in instrumentation and control.

Pyropress control sensors provide safe and reliable electrical switching of alarm or control circuits in response to changes in temperature, pressure, differential pressure, vacuum, fluid, flow and level conditions.

# **QUALITY**

To support the design of state of the art products the company has invested heavily in the latest CNC technology.

We are able to produce our own components to a high degree of a accuracy assuring a reliable and consistent quality product.

T: +44 (0)1752 333933 | sales@pyropress.com www.pyropress.com PPSSC1082 | issue 3