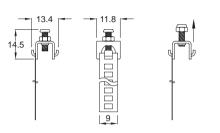
Magnetic Sensor

BK

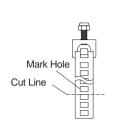
Clamp is designed for mounting CS-05 & CS-15 series sensor on round cylinder.



Step 1 Loosen screw & nut.



Step 2 Place sensor & wrap the band around the cylinder. Position the hook with the nearest hole on the band and mark the hole with a permanent marker.



Step 3 Remove mounting assembly Cut the band at the nearest edge of next hole. (the one that's further away from the mounting head).



Step 4

Re-place the sensor & mounting assembly. Wrap the band & put the chosen hole on hook. Position the switch and tighten. Finally swivel nut for steadying.

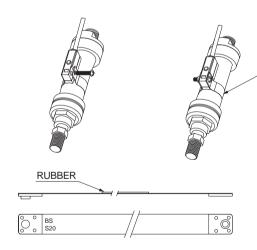


BK-81: For Ø6 ~ Ø32 round cylinder use.

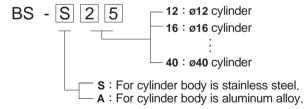
BK-82: For Ø6 ~ Ø63 round cylinder use.



Clamp is designed for mounting CS-48 series sensor on round cylinder.



Wrap the band around cylinder barrel and re-insert screw head into clamp. Position the switch and tighten.



EX: BS-S25: It is used on ø25 cylinder and material of cylinder tube is stainless.

Cylinder Chart

Model	Bore Size	Barrel Material	O.D. (mm)	Model	Bore Size	Barrel Material	O.D. (mm)
BS-A20	Ø20	Aluminum	25	BS-S6	ø6	Stainless	8.5
BS-A25	Ø25	Aluminum	30	BS-S8	ø8	Stainless	10
BS-A30	Ø30	Aluminum	35	BS-S10	Ø10	Stainless	11
BS-A32	Ø32	Aluminum	37	BS-S12	Ø12	Stainless	13.2
BS-A40	Ø40	Aluminum	45	BS-S16	Ø16	Stainless	17
BS-A50	Ø50	Aluminum	55	BS-S20	Ø20	Stainless	21.6
BS-A63	Ø63	Aluminum	70	BS-S25	Ø25	Stainless	26.5
BS-A80	Ø80	Aluminum	87.7	BS-S32	Ø32	Stainless	33.6
				BS-S40	Ø40	Stainless	42