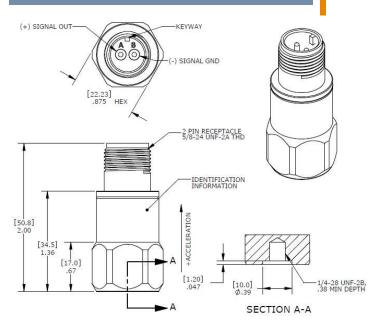
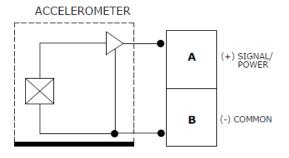






DIMENSIONS





MODEL 8711-01 ACCELEROMETER

SPECIFICATIONS

- Industrial IEPE Accelerometer
- Low Cost, Quick Delivery
- -55°C to +125°C Operating Range
- Top Exit Connector

The Model 8711-01 are internally shielded rugged IEPE accelerometers designed for industrial condition monitoring. The accelerometers are available in ±5g to ±80g dynamic ranges and have a flat bandwidth up to greater than 10kHz. The model 8711-01 accelerometer features a top exit MIL-C-5015 connector and is designed to operate in temperature ranges from -55°C to +125°C.

FEATURES

- ±5g, ±10g, ±20g & ±80g Dynamic Ranges
- Wide bandwidth up to >10kHz
- Case Isolated, Internally Shielded
- Hermetically Sealed, Welded
- Annular Shear Mode
- Reverse Wiring Protection
- Stable Temperature Response

APPLICATIONS

- General Purpose
- Machine Monitoring
- Industrial Applications
- Harsh Environments
- Gearbox Monitoring

PERFORMANCE SPECIFICATIONS

All values are typical at +24°C, 80Hz and 4mA excitation unless otherwise stated. Measurement Specialties reserves the right to update and change these specifications without notice. Standard product parameters are described in PSC-1003 for Plug & Play AC Accelerometers.

**Notes #*10% #*5% #*3dB

Parameters
DYNAMIC
Danaga (a)

±5	±10	±20	±80
1000	500	250	100
0.3-4000	0.3-4000	1-7000	1-7000
0.1-6000	0.1-6000	0.3-10000	0.3-10000
20000	20000	32000	32000
±1	±1	±1	±1
<5	<5	<5	<5
2000	2000	5000	5000
0.00003	0.00005	0.00010	0.00015
105	105	88	88
	1000 0.3-4000 0.1-6000 20000 ±1 <5 2000 0.00003	1000 500 0.3-4000 0.3-4000 0.1-6000 0.1-6000 20000 20000 ±1 ±1 <5	1000 500 250 0.3-4000 0.3-4000 1-7000 0.1-6000 0.1-6000 0.3-10000 20000 20000 32000 ±1 ±1 ±1 <5

ELECTRICAL

Compliance Voltage (Vdc) 18 to 30 See Note 1

Excitation Current (mA) 2 to 10

Bias Voltage (Vdc) 10 to 13 Room Temperature

Output Impedance (Ω) <100

Insulation Resistance $(M\Omega)$ >100 @100Vdc

Warm-up Time (sec) <5

Grounding Case Isolated, Internally Shielded

ENVIRONMENTAL

Temperature Response (%) See typical temperature response on following page

Operating Temperature (°C) -55 to +125 Storage Temperature (°C) -55 to +125

Humidity Hermetically Sealed, IP67

PHYSICAL

Sensing Element Ceramic (shear mode)
Case Material Stainless Steel
Mounting Torque 24 lb-in (2.7 N-m)

Calibration supplied: CS-SENS-0100 NIST Traceable Amplitude Calibration at 80Hz

Supplied accessories: AC-A03663 1/4-28 to 1/4-28 mounting stud

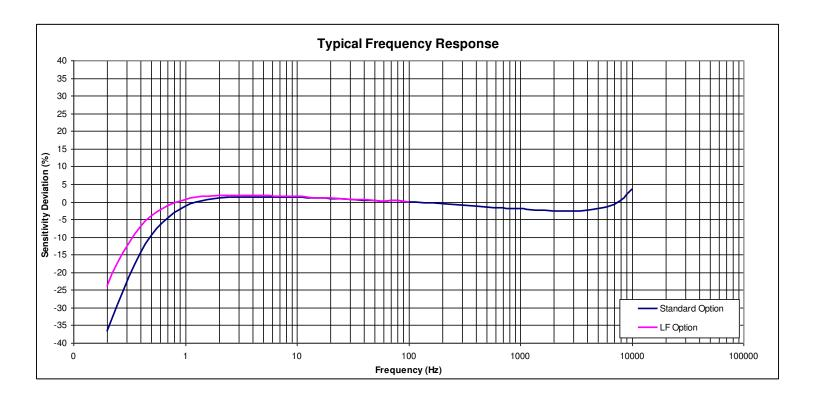
Optional accessories: 316A-XXX Cable Assembly, Straight (XXX designates length in inches, 10ft standard)

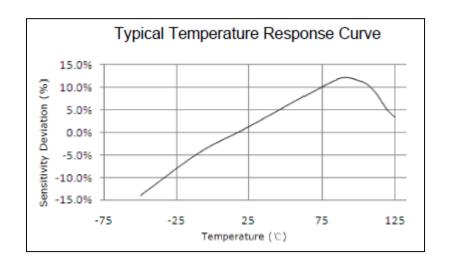
318A-XXX Cable Assembly, 90 Degrees (XXX designates length in inches, 10ft standard)

AC-D03664 1/4-28 to M5 mounting stud AC-D03665 1/4-28 to M6 mounting stud

The information in this sheet has been carefully reviewed and is believed to be accurate; however, no responsibility is assumed for inaccuracies. Furthermore, this information does not convey to the purchaser of such devices any license under the patent rights to the manufacturer. Measurement Specialties, Inc. reserves the right to make changes without further notice to any product herein. Measurement Specialties, Inc. makes no warranty, representation or guarantee regarding the suitability of its product for any particular purpose, nor does Measurement Specialties, Inc. assume any liability arising out of the application or use of any product or circuit and specifically disclaims any and all liability, including without limitation consequential or incidental damages. Typical parameters can and do vary in different applications. All operating parameters must be validated for each customer application by customer's technical experts. Measurement Specialties, Inc. does not convey any license under its patent rights nor the rights of others.

¹ For full dynamic range a minimum compliance voltage of 24Vdc is recommended





ORDERING INFORMATION

PART NUMBERING Model Number+Range

8711LF-01-GGG

l_____ Range (080 is 80g)

Low frequency, required for 5g and 10g ranges

Standard model numbers:

8711LF-01-005 8711LF-01-010

8711-01-020

8711-01-080

NORTH AMERICA

Measurement Specialties, Inc., a TE Connectivity Company 1000 Lucas Way Hampton, VA 23666 Sales and Customer Service Tel: +1-800-745-8008 or +1-757-766-1500 Fax: +1-757-766-4297 t&m@meas-spec.com

EUROPE

MEAS France SAS a TE Connectivity Company 26 Rue des Dames F78340 Les Clayes-sous-Bois France Sales and Customer Service Tel: +33 (0) 1 79 33 00 Fax: +33(0)1 34 81 03 59 t&m@meas-spec.com

ASIA

Measurement Specialties (China), Ltd., a TE Connectivity Company No. 26 Langshan Road Shenzhen High-Tech Park (North) Nanshan District, Shenzhen 518057 China Sales and Customer Service

Sales and Customer Service Tel: +86 755 3330 5088 Fax: +86 755 3330 5099 t&m@meas-spec.com

TE.com/sensorsolutions

Measurement Specialties, Inc., a TE Connectivity company.

Measurement Specialties, TE Connectivity, TE Connectivity (logo) and EVERY CONNECTION COUNTS are trademarks. All other logos, products and/or company names referred to herein might be trademarks of their respective owners.

The information given herein, including drawings, illustrations and schematics which are intended for illustration purposes only, is believed to be reliable. However, TE Connectivity makes no warranties as to its accuracy or completeness and disclaims any liability in connection with its use. TE Connectivity's obligations shall only be as set forth in TE Connectivity's Standard Terms and Conditions of Sale for this product and in no case will TE Connectivity be liable for any incidental, indirect or consequential damages arising out of the sale, resale, use or misuse of the product. Users of TE Connectivity products should make their own evaluation to determine the suitability of each such product for the specific application.

© 2015 TE Connectivity Ltd. family of companies All Rights Reserved.